

20 SIN MING LANE, SINGAPORE 573968 Tel. +65 93386993

Project :	
Model #:	
Item #:	Qty:
Available W/H :	
Approval:	

Chef Bases (Extended Top)

Chef Bases Super Deluxe Series

Model: TCBE-52SDR TCBE-52SDR-E



 Each drawer accommodates up to 4" deep sixth (1/6) size pans (drawer pans not included)



NO MAINTENANCE REQUIRED

- Self-cleaning condenser device Only at Turbo Air
 The accumulation of dust in the condenser causes the failure or breakdown of refrigerators. Refrigerators run normally until they reach a certain level of accumulation. At some point, when they are over the limit, their performance drops quickly resulting in damage to, or disposal of the stored products in refrigerators. The self-cleaning condenser device keeps the condenser clean and prevents system failure by automatically brushing daily.
- Strong body and durable construction
 Built with heavy duty 16 gauges stainless steel Chef Base top is manufactured of one-piece reinforced stainless steel to ensure durability.
- Top is insulated to eliminate heat transfer to the interior of cabinet
- Durable stainless steel drawers

Efficient refrigeration system

Turbo Air's solid door refrigerators are designed with oversized and balanced (CFC Free R-134A) refrigeration systems. These include efficient evaporators and condensers for faster cooling and greater efficiency.

Side mount compressor unit

By positioning the compressor on the side of the unit, refrigerators can now be serviced without being moved. Our innovative, front breathing feature also allows this model to provide high efficiency in narrow spaces.

■ High-density polyurethane insulation

The entire cabinet structure and solid doors are foamed-in-place using high density, CFC free polyurethane insulation.

■ Refrigerator holds 33°F ~ 38°F for the best in food preservation







Model	Drawers	CU./FT.	Countertop Weight Capacity (lbs.)	НР	AMPS	Crated Weight (lbs.)	L x D x H* (inches)
TCBE-52SDR TCBE-52SDR-E	2 2	11 11	788 788	1/4 1/4	4	307 329	521/2 x 32 x 201/2 581/4 x 32 x 201/2

(unit: inch)

Chef Bases (Extended Top)

ELECTRICAL DATA	TCBE-52SDR	TCBE-52SDR-E			
Voltage	115/60/1	115/60/1			
Plug Type	① NEMA 5-15P				
Full Load Amperes	4	4			
Compressor HP	1/4	1/4			
Cord Length (ft.)	9	9			
Refrigerant	R-134A	R-134A			
DIMENSIONAL DATA					
Ext. Length Overall (in.)	521/2 (1334mm)	581/4 (1480mm)			
Ext. Depth Overall (in.)	32 (813mm)	32 (813mm)			
Ext. Height Overall (in.)*	201/2 (521mm)	201/2 (521mm)			
# of Drawers	2	2			
# of Pans	36	36			
Net Capacity (cu. ft.)	11	11			
Net Weight (lbs.)	241	263			
Gross Weight (lbs.)	307	329			

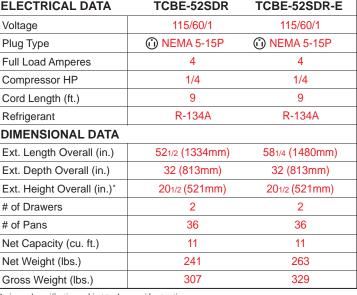
Design and specifications subject to change without notice.

Actual shipping weight may differ due to extra packing materials for product protection.

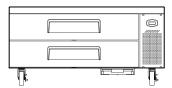
- Self-contained system
- 5" dia. swivel casters standard
- Legs available (optional)

■ OPTIONAL ACCESSORIES:

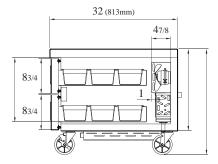
☐ 6" stainless steel leg: 30221M0600



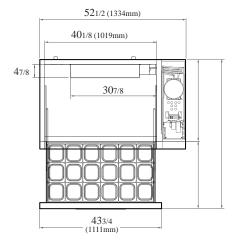




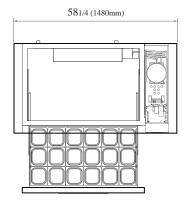
FRONT VIEW



SIDE VIEW



PLAN VIEW



EXTENDED TOP PLAN VIEW

Ver.201601















^{*} Height does not include 6" for caster height.